

Discharges from Foster Care During the Month, Prairie

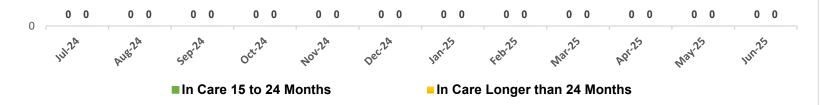
1



*The chart above represents the number of discharges from foster care during the month.



1



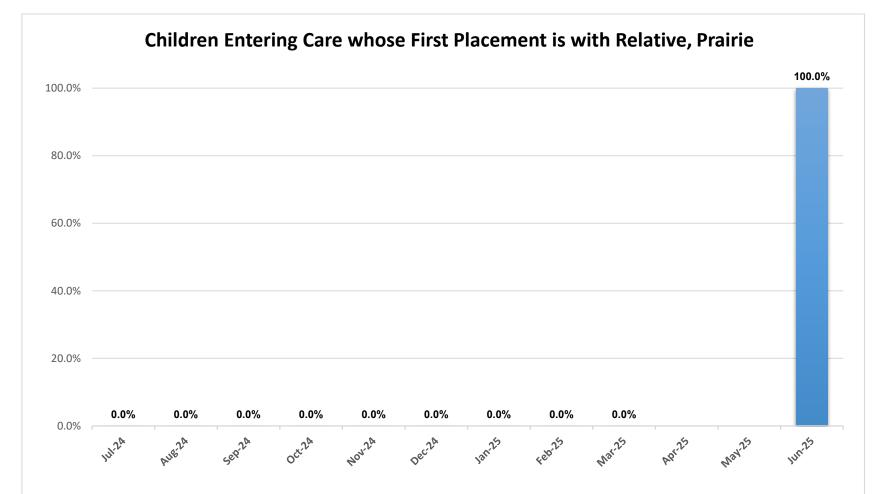
*The chart above represents the number of children with a goal of reunification at the end of each month.

Children in Foster Care 24 Months or Longer, Prairie

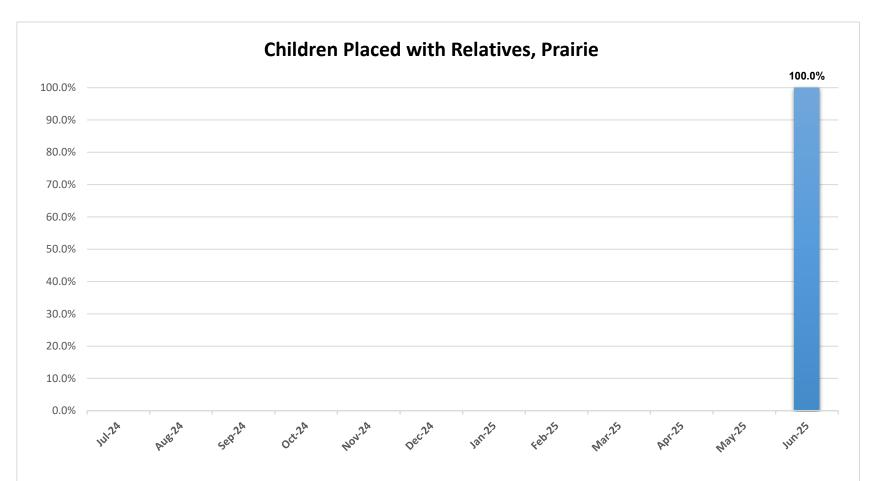
1



^{*}The chart above represents the number of children who have resided in foster care for 24 consecuive months or longer at the end of the month.



*The chart above represents the percentage of entries into care for the 12-month period concluding at the end of each month in which the child's first placement was with a relative or fictive kin.



*The chart above represents the percentage of children residing with relatives at the end of each month.

*Children are considered to be residing with relatives if they are placed in a provisional relative or provisional fictive kin home, relative or fictive kin foster home, relative pre-adoptive home, ICPC home, or temporary family placement.